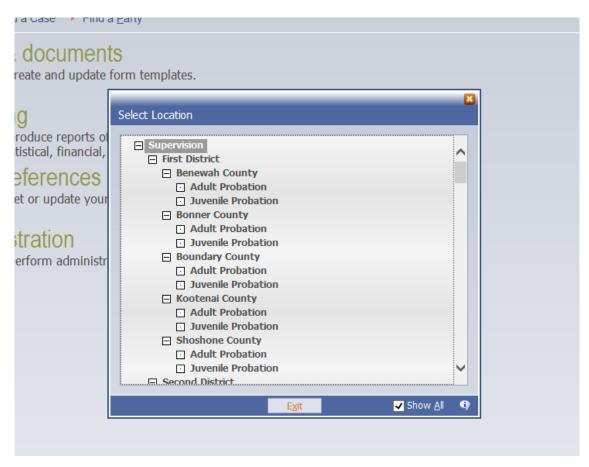
ODYSSEY REPORTS

Supervision Data Report

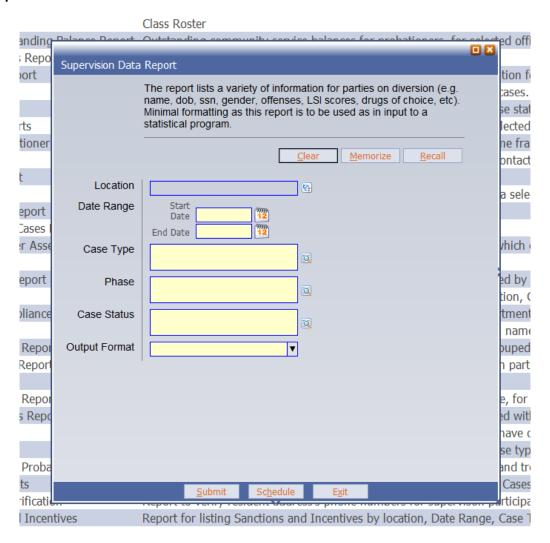
Select "Run and Enterprise Custom Configure" on the right hand Navigation Panel



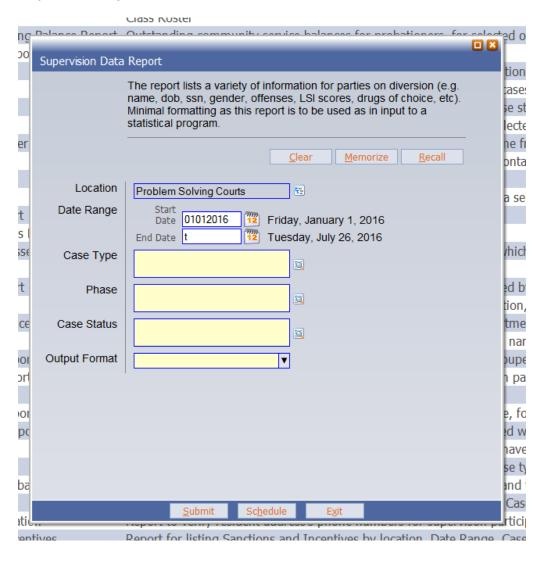
Select the "Supervision" node from the Location screen



Select Supervision Data Report



Enter the Location (most likely it will be your district, county, and Problem-solving court), start date and end date of the report (remember, you can enter the letter "t" to represent today's date.



Next, enter the case type (court type), phase (I typically type "all"), and the case status; we typically enter Intake-Accept and Active to try to get all those that have been properly coded as intake accepted, and to account for those that may have come over from case manager, but as of yet, have not been assigned the Intake-Accepted status.

The report lists a variety of information for parties on diversion (e.g. name, dob, ssn, gender, offenses, LSI scores, drugs of choice, etc). Minimal formatting as this report is to be used as in input to a statistical program. Clear	9	Dalance Deport	Outstan	dina commi	بيطنمي	non ii co	halances to	er proba	tionara tar	■ X						
name, dob, ssn, gender, offenses, LSI scores, drugs of choice, etc). Minimal formatting as this report is to be used as in input to a statistical program. Clear Memorize Recall Location Date Range Start Date 01012016 12 Friday, January 1, 2016 End Date 1 12 Wednesday, July 27, 2016 Felony Drug Court Phase All Case Status Output Format Intake-Accepted; Active		Supervision Data	Report													
Location Date Range Start Date 01012016 Priday, January 1, 2016 End Date t Wednesday, July 27, 2016 Case Type Phase All Case Status Output Format Continuation Droblem Solving Courts Friday, January 1, 2016 Wednesday, July 27, 2016 Felony Drug Court Intake-Accepted; Active			name, dob, ssn, gender, offenses, LSI scores, drugs of choice, etc). Minimal formatting as this report is to be used as in input to a													
Date Range Start Date Date (D1012016) Triday, January 1, 2016 End	1					<u>C</u> le	ar <u>M</u> er	morize	<u>R</u> ecall							
Date 01012016 Friday, January 1, 2016 End Date t Wednesday, July 27, 2016 Felony Drug Court Phase All Case Status Output Format Date 01012016 Friday, January 1, 2016 Wednesday, July 27, 2016 Felony Drug Court Intake-Accepted; Active		Location	Probler	m Solving Coເ	ırts	E										
Case Type Phase All Case Status Output Format Case Type Felony Drug Court III III III III III III III		Date Range	Dat	e 01012016	12.00	•	•									
Case Status Output Format Output Format	e	Case Type	Felony	Drug Court	Tarrest I											
Output Format		Phase	All													
	9	Case Status	Intake-A	Accepted; Acti	ve											
<u>S</u> ubmit Sc <u>h</u> edule E <u>x</u> it	1	Output Format				▼										
<u>S</u> ubmit Sc <u>h</u> edule E <u>x</u> it	1															
<u>S</u> ubmit Sc <u>h</u> edule <u>Ex</u> it	đ															
17				<u>S</u> ubmit	Sc <u>h</u> e	edule	E <u>x</u> it									

Finally, enter the desired output, the options will usually be either pdf, or Excel. The Supervision Data Report works best via Excel.

And click on Submit or Schedule (schedule will allow you to set up a re-occurring auto-generated and delivered via email report).

Supervision Data	Panart													
Supervision Data	Керогс													
	The report lists a variety of information for parties on diversion (e.g. name, dob, ssn, gender, offenses, LSI scores, drugs of choice, etc). Minimal formatting as this report is to be used as in input to a statistical program.													
	<u>C</u> lear <u>M</u> emorize <u>R</u> ecall													
Location	Problem Solving Courts													
Date Range	Start Date 01012016 122 Friday, January 1, 2016 End Date t Wednesday, July 27, 2016													
Case Type	Felony Drug Court													
Phase	All													
Case Status	Intake-Accepted; Active													
Output Format	PDF Format ▼													
	<u>S</u> ubmit Sc <u>h</u> edule <u>Ex</u> it													

If you click "Submit" you will see the "add email Notification Recipients screen" which will allow you to enter any email addresses where you want the report to be delivered. In order to send the actual report and not just a notification, click on the two check boxes that identify "Attach Any Files Generated by Job" and "Attached Any Files Generated by Job and Keep Files in Job History" (the second one will allow you to access and review all report jobs in Odyssey.

Click Finish.

While the report runs, you can track the report progress from the left hand navigation panel under Report Progress.

When finished, it will be available to click on a notification on the message bar below, or access the emailed report in your Outlook, or go to Report History on the left hand navigation panel.

Name	Description						
Actual Collection Report	Actual vs. Possible collections by officer for a given month.						
Caseload Report	All active cases currently assigned to selected officers.						
Class Roster	Class Roster						
Community Service Outstanding Balance Re	Outstanding community service balances for probationers, for selected officers.						
Community Service Status Report	Community Service Status Report						
Condition Completion Report	Produces a list of probationers that have completed a specified condition for a selected til						
Event Status Report	This report is used to report events based on event status on active cases. Specifying "A						
Idaho Caseload	All cases currently assigned to selected officers within the specific case statuses selected a						
Intervention Output Reports	This report will print the Output Sheets for each intervention type selected.						
New or Terminated Probationer Report	Produces a list of new or terminated probationers for the selected time frame.						
Non-Contact Report	Produces a list of active probationers who have not had a personal contact within a select						
Officer Assessment Report	List of assessments that are due.						
Officer Changes Report	Produces a list of active probationers whose officers changed within a selected date range						
Outstanding Conditions Report	Outstanding Conditions Report						
Outstanding Supervision Cases Report	Outstanding Supervision Cases Report						
Probationers Missing Other Assessments Re	Provides a list of probationers missing selected other assessments (which can be grouped						
PSI Status Report	Generates a list of PSIs, based on status, for a selected date range.						
PSI with No Disposition Report	Generates a list of PSIs, sorted by date, which have not been disposed by the court.						
Staffing Report	Report for Supervision based on specific Event Date Range and Location, Case Type, Ph						
Supervision Contact Compliance Report	Produces a list of probationers that are out of compliance with departmental contact star						
Supervision Data Report	The report lists a variety of information for parties on diversion (e.g. name, dob, ssn, gen						
Supervision Demographic Reports	A report that provides a % breakdown with pie charts for the the grouped information.						
Supervision Employment Report	Branch and status of employment history background for Supervision participants,						
Supervision Family	List of family members by participant (v1.0)						
Supervision Judges Cases Report	Produces a statistical list of case counts by offense, grouped by judge, for a specified dat						
Supervision Level Changes Report	Produces a list of active probationers whose supervision level changed within a selected d						
Supervision LSI-R	A list of Clients by Location, Case Type, Case Status and Phase that have completed the						
Supervision Military	Lists the Military information based on a list of clients by location, case type, case status a						
Supervision Misdemeanor Probation Survey	Data dashboards for monthly statistics for tracking probation needs and trends.						
Supervision Party Payments	Payments made by a party on Case Manager Cases with Supervision Cases associated. R						
Supervision Residence Verification	Report to verify resident address's phone numbers for supervison participants.						
Supervision Sanctions and Incentives	Report for listing Sanctions and Incentives by location, Date Range, Case Typ and Case 5						
Supervision Staffing	Staffing report that lists case and defendant information by location, phase, case status						
our job has completed (Custom Report: Su	pervision Data Report). Click here to view the results. 7/27/2016 9:21am						

If you open the report from Odyssey it will ask you where you want to save the Excel sheet and what name you want to give it.

When opening from your e-mail, the report should display the following...(identifying info has been redacted for this instructions sheet.)

A	В	С	D	E	F	G	Н		J	K L	M	N	0	Р	Q	R	S	T
	_			Superv	vision Data	7												
District	County	Court Type	Full Name	DOB	SSN	Case Status Date	Case Status	Gender	Race	Ethnicity	Marital Status	Charge	Drug Test Count	Pos. Drug Test Count	Primary DOC	Secondary DOC	Edu LvI Before	Edu LvI Afte
Fourth District	Ada	Felony Drug Court		09/17/1984		07/20/2016	Active	М	Other	Hispanic	Single - Never Married	Controlled Substance- possession Of Drug Paraphernalia Possession of Alcoholic Bev- possess/consu me/purchase By Minor	SSUM	0	Alcohol	Methamphetamine s	Edu Level	Edu Level Aftv - Program-Grad 12
Fourth District	Ada	Felony Drug Court		11/21/1982		02/23/2016	Intake- Accepted	М	White	Non Hispanic	Single - Never Married	Theft-Grand Probation Violation			Methamphetam ines Methamphetam ines		Edu Level Before Program Grade 12 Edu Level Before Program-Grade 12	12 Edu Leve After Program
Fourth District	Ada	Felony Drug Court	y	09/03/1992		06/07/2016	Intake- Accepted	M	White	Non Hispanic	Single - Never Married	Controlled Substance- Manufacture or Deliver, or Possess with Intent to Manufacture or Deliver Probation Violation		0	Heroin	Marijuana	Edu Level Before Program GED	Edu Level Afte Program-GED